

COMMUNITY PLAYBOOK

By GovTech's STACK-X Team

UPDATED AS OF NOV 2021







We are happy to help you get started.

This playbook aims to help community leaders build and manage their communities. It contains useful best practices, tips and tricks and interviews with selected GovTech community leaders to help you create and manage your community.

Meet GovTech's STACK-X Team



Karen Kee



Rachel Woo



Joyce Chng



Low Rui Ru

How it started

We started on this journey in 2019, with the help of our fellow GovTechie Community Leaders, Michael Cheng, Melvin Tan and Min Li, who have an extensive experience and knowledge in cultivating communities. We tapped into their expertise, and gained valuable insights into building and growing a strong community.

Our team has also reached out to technology leaders such as Amazon and Thoughtworks, who have been extremely successful in building and nurturing communities of their own. Committed to building a strong STACK-X community, we observed and learned from the other communities we came across in our search.

We currently have over 4000 members in our Meetup group, and more than 1000 members subscribed to our Telegram channel. With passionate advocates like GCDTO Cheow Hoe and CE Ping Soon in our senior leadership, our efforts were accompanied with a strong leadership support system and drive. Furthermore, we have also been very fortunate to have access to a wealth of speakers, from GovTech and various tech industries, each deeply enthusiastic and highly knowledgeable in their own fields.



COMMUNITY PLAYBOOK

STACK-X and STACK-X-X, what's the difference?






STACK-X is GovTech's flagship conference and the largest Government-led developers' event in Singapore that connects the Government, industry and tech community.

It is usually held once every two years which can last two to three days and the programme includes keynotes, talks and workshops.







STACK-X-X Conference is a smaller scale of STACK-X where it usually happens twice a year. The STACK-X-X Conference is focused on single topics which can last one to two days depending on the extensiveness of the programmes planned.



STACK-X-X Meetup is a casual 1.5hour session where it happens more frequently – twice a month. It focuses on similar topics with minimally two speakers, one of it is a GovTechie where we will try to pair up with an industry speaker.

Be part of our STACK-X community!







Scan the QR codes to join our community!

COMMUNITY PLAYBOOK



What is a Community?

As simple as it sounds, a community involves a group of individuals bonded by a common interest or goal coming together. Communities are formed for different purposes across various groups of people that share common characteristics, which furthers a sense of community and belonging. At GovTech our STACK-X community will come together twice a month to share and exchange information on GovTech's tech products. It can be on tech or non-tech focused depending on what you want to accomplish. It is important for communities to a clear purpose for people to join and continue to be active members.

COMMUNITY PLAYBOOK

Common laC tools AWS Cloudformation Azure Resource Manager Google Deployment Manager Terraform Pulumi Ansible

What is a Community?

A community is where a group of people exists in a place that shares; a purpose, a sense of belonging, and who communicate with each other.

01

Place – A physical or virtual setting members of the community can find like-minded people to interact with. Before the pandemic, people congregated physically to attend events organised by the communities. However, the COVID-19 pandemic has shifted us away from a physical environment to a virtual setting, which usually takes place on Zoom.

02


Purpose – This should be something you have in mind when shaping your community. It is the common point of interest that sparks you to build your community of followers. Defining a purpose helps you to decide how your community grows, the content you will create, and how you communicate with your members.

03

Belonging – Members have a clear need to identify with a group and be accepted as a vital member of the community, to achieve a sense of belonging. It will make them feel special to be part of the growing community and to be a member of something bigger. This is created through distinct branding, expert knowledge, videos on specific topics and curated visuals that are being shared within the community.

04

Communicate – A two-way communication is at the heart of the community. Building a community is not a one-way communication – it acts as a bridge to host and communicate between other members. Members have the right to have their opinions heard and their views respected within the community. They will naturally voice out, criticise, support, encourage and contribute.




Why do people form Communities

To gather like-minded individuals to learn and grow together as there is always room for improvement. Community building also connects different people with varying backgrounds and sparks off collaboration opportunities within agencies or across various industries.

In order to create better tech solutions, GovTech engages the STACK-X community to gather feedback on our products. Details of our products are also available on the <u>Singapore Government Developer Portal.</u> (https://www.developer.tech.gov.sg/)

How to build a Community

A beginner's guide



STEP 01

Develop a strategic plan for your community and identify your target audience by finding members with common interests and objectives. Find out where they are from by connecting them through like-minded communities and inviting them to join your community.

Then, create a logo to build and increase your community's brand awareness. Pay attention to the colour palette and ensure that it is consistent throughout when creating website/page/publicity materials.

STEP 02

Build a social media presence that will help to engage your community better. Some of the common platforms used by community leaders are – Discord channel, Telegram group, LinkedIn page, Facebook group, Meetup/Eventbrite page, TikTok.

If you are targeting people within your agency, use newsletters/email marketing to disseminate it to the database that you've collected.

STEP 03

Leverage on the Singapore Government Developer Portal for written content and technical documentation which may help with you community's content such as tech trends. Explore the "Communities" tab for more inspiration and ideas!

How to engage your Community



Email marketing

Use email notifications to keep up with important updates in communities. e.g. Upcoming events/webinar.



Social Media platforms

Social media creates the opportunity to connect and engage with your community on a personal level. These platforms also encourages knowledge sharing within your community. An essential tip is the ability to offer your community exclusive and authentic content to keep them interested. Staying open to new ideas and criticisms will help to grow your community.



Recognition

Identify and assign passionate members to be your advocates and community leaders. They could be a regular attendee or a long-standing member of the community. Show your appreciation to members and keep them engaged by offering them a token of appreciation. It could involve a leaderboard or point-based system.

Offer members early access to product/content release and invite them closed Focus Group employees Discussion. Your can become your best advocates to help spread the existence of vour community. As an added touch, send a thank you note via email or text.

Meet some of GovTech's Community Leaders



Melvin Tan

Lead Software Engineer

Organiser of Singapore's

iOS community & iOS

Conference



Michael Cheng
Lead Software Engineer
Co-Founder of iOS Dev
Scout & Organiser of
PHPConf.Asia



Min Li Lim

Associate UX Designer

Founder of DesignSG



Mindy Lim
Central Engagement
Manager
Leads the Data Science
Community in public sector

OGAV IG VITINIIMMC

66

Advice from our Community Leaders

"Have a strong leadership team – To have an admin team that aligns with your values and goals for the community. Crucial to also ensure that fellow admin team members are always in the loop to act as a coherent unit."

"Reach out to your own social and work networks to expand your community, and learn from existing community leaders."

- Min Li Lim, Associate UX Designer





Advice from our Community Leaders

"To conduct online webinars/session regularly with interesting topics and speakers even if the turnout is small. It shows that you are consistently active in engaging with the community."

- Michael Cheng, Lead Software Engineer



Advice from our Community Leaders

"Be genuine and responsive – To help any members that may have questions. Even if you may not have answers to all their questions, being genuine and responding to the members with relevant resources will be greatly appreciated by them."

- Mindy Lim, Central Engagement Manager





Advice from our Community Leaders

"Expand your social circle – Not to be shy to join and follow other established communities and tap into your contacts and theirs to gather more members."

- Melvin Tan, Lead Software Engineer



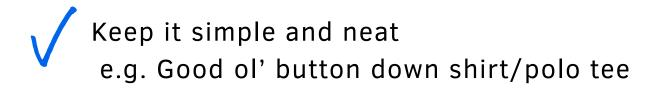
Dos and Don'ts for Presenters

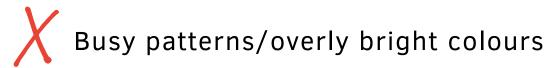
COMMUNITY PLAYBOOK

Dos

Don'ts

Attire

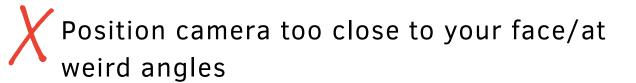






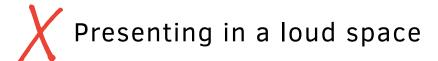
Tech check

Check that your Wi-Fi/internet has strong signal, test audio/mic levels beforehand




Setting the scene

Make sure that the space you are presenting in is well-lited



Choose a plain virtual background/get a background template to incorporate client/partner logos

Dos and Don'ts for Presenters

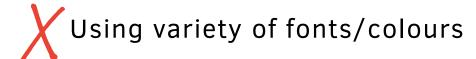


Dos

Don'ts

Deck check

Keep slides simple and succinct



Leverage on free image sites to find more unique visuals e.g. Unsplash

Keep chart/graphs streamlined e.g. Highlight key numbers/data points by colour/bolding/enlarging

Presentation day

Take pauses to check in with your audience Slouching



Rehearse key talking points

Prep at the very last minute

Maintain eye-contact with the camera even if you are reading off a script

Weave in opportunities for interactions

Q&A, polls, enabling audience to unmute themselves to speak

